

City of Portsmouth, New Hampshire Blue Ribbon Committee to Reopen Portsmouth 2021 Remote meeting via Zoom

Please Register in Advance of this Zoom meeting: https://zoom.us/meeting/register/tJEsc-GsrzgqH9ZifhQy4GoKIK 2TkspEYso

Once registered, you will receive an additional email with the meeting link and password.

Please note, this meeting will also be re-broadcast on the City's YouTube Channel.

Per NH RSA 91-A:2, III (b) the Chair has declared the COVID-19 outbreak an emergency and has waived the requirement that a quorum be physically present at the meeting pursuant to the Governor's Executive Order 2020-04, Section 8, as extended by Executive Order 2021-01, and Emergency Order #12, Section 3. Members will be participating remotely and will identify their location and any person present with them at that location. All votes will be by roll call.

AGENDA

	February 17, 2021	2:00 – 3	3:00 p.m.	
I.	Welcome/minutes		5 mins	
II.	Health update	Kathie	5 mins	
III.	City update	City Manager Conard	5 mins	
IV.	Restaurants/retail update	Valerie	5 mins	
V.	Non-profit support	Deb w/ guest Helen Crowe, Take Out Hunger	5 mins	
VI.	Streets a. Barrier beautificationb. More discussion on	Mark on – next steps (Anne/Alan) improvement	20 mins	
VII.	Public Comment		10 mins	
/III.	Adjourn			

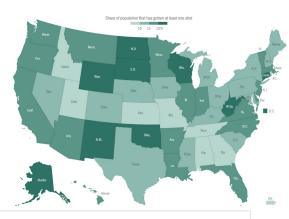
COVID-19 DASHBOARD 2/15/21

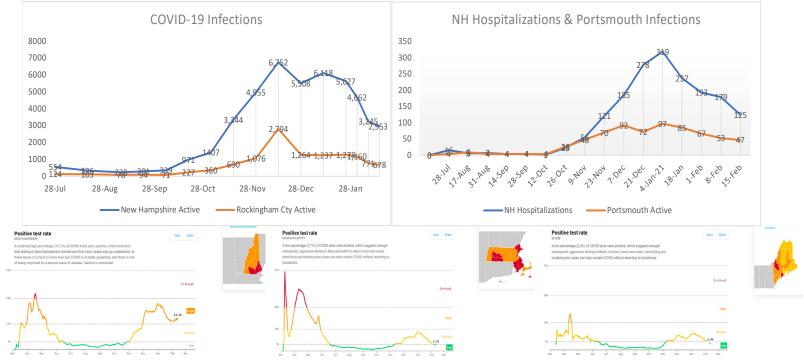
This Wk Last Wk Cumulative Deaths

	11110 1111	Labe III	Culliviation	Doutin
NH Positivity	4.4%	4.4%		
Rockingham Positivity	6.6%	6.4%		
NH	2,953	3,245	71,017	1,135
Rockingham	678	771	17,341	198
Portsmouth	47	53	1,109	

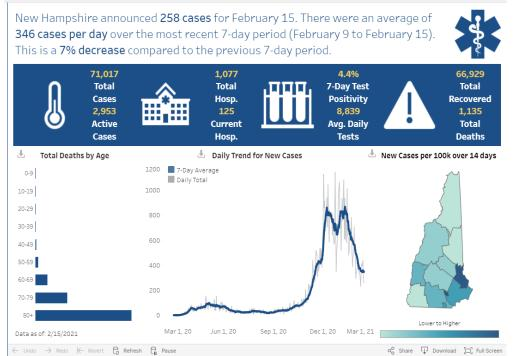
Positivity NH & Rockingham County: NH DHHS

NH: 208,541 vaccinated 311,875 doses received 10.8% of NH population Data/map source: https://www.nytimes.com/interactive/2020/us/covid-19-vaccine-doses.html

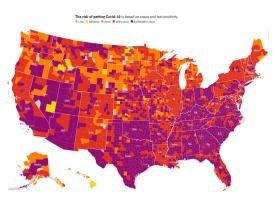




Source: Covid Act Now data tracker that combines data reported by the CDC and the states. For more: https://covidactnow.org/?s=1488444



Note: Instead of the redundant Johns Hopkins graph of NH positivity (reflected in the graph above) the Regional Dashboard now offers a larger image of the NH DHHS dashboard, at left



Send questions to the Mayor's Blue Ribbon Committee on Health via hotline@cityofportsmouth.com
NH (interactive map, by town): https://www.nh.gov/covid19/dashboard/summary.htm
US MAP (right) source: https://www.nytimes.com/interactive/2021/us/covid-risk-map.html?referringSource=articleShare
Map shows current risk for contracting COVID-19, by county. Purple = highest risk,